

PREVOST

WB23-39

 DATE:
 November 2023
 SECTION:
 18
 BODY

 EXPIRATION:
 November 2025
 SUBJECT:
 MODIFICATION OF THE WIPER MECHANISM ACCESS HATCH SEAL

First Release

11-07-2023

APPLICATION

NOTICE TO SERVICE CENTERS Verify vehicle eligibility by checking warranty bulletin status with SAP or via ONLINE WARRANTY SYSTEM available on Service / Warranty tab of Prevost website.			
Model	VIN	VIAN REACTION CAR INC. PREVOST CAR INC. PREVOST CAR INC. PREVOST CAR INC. PREVOST CAR INC. PREVOST CAR INC. PREVOST CAR INC.	
H3-45 VIP motorhomes Model Year: 2022		2PCVS3498 <u>N</u> C72 <u>1211</u> , 2PCV33490 <u>N</u> C72 <u>1247,</u> 2PCVS3491 <u>N</u> C72 <u>1258,</u> 2PCVS349X <u>N</u> C72 <u>1274,</u> 2PCVS3491 <u>N</u> C72 <u>1308</u>	
H3-45 VIP motorhomes Model Year: 2023	From 2P	PCVS3499 <u>P</u> C72 <u>1348</u> up to 2PCVS3498 <u>P</u> C72 <u>1440</u> incl.	
H3-45 coaches Model Year: 2023	2	2PCH33490 <u>P</u> C72 <u>1359</u> , 2PCH33496 <u>P</u> C72 <u>1382,</u> 2PCH33494 <u>P</u> C72 <u>1431</u>	
	vehicles affect	e above-mentioned vehicles, some vehicles may have been modifie cted by this bulletin will be advised by a letter indicating the Vehicl erned.	

WARRANTY


BULLETIN

DESCRIPTION

On the vehicles affected by this bulletin, wiper mechanism access hatch seal needs to be modified to avoid water seepage into the compartment.

MATERIAL

No material is needed for this warranty bulletin.



SAFETY PRECAUTIONS

- Eye protection should always be worn when working in a shop.
- Rules for Personal Protection Equipment should always be respected. Wear your PPE including but not limited to the following:

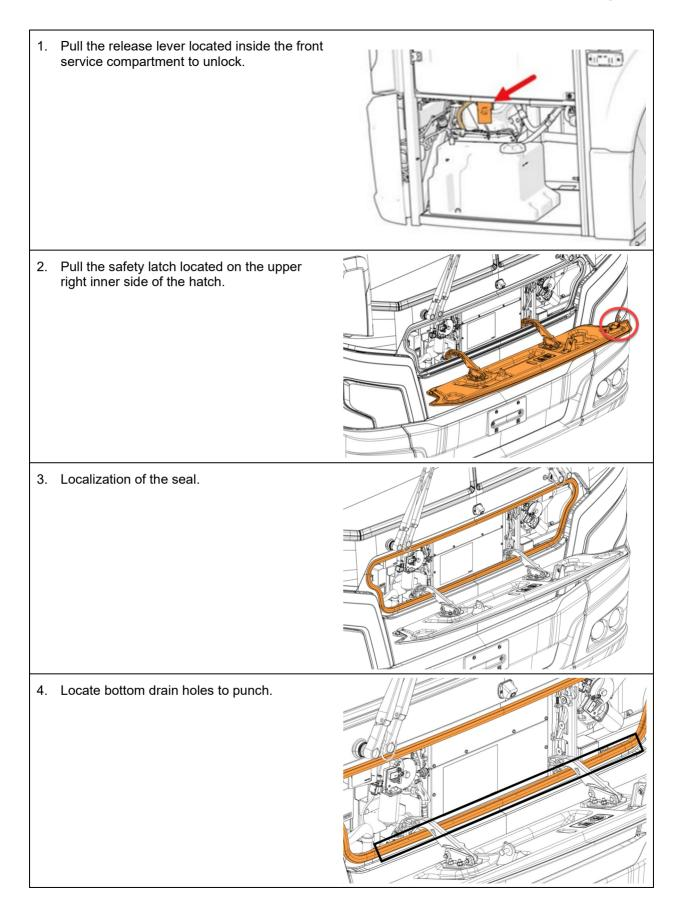


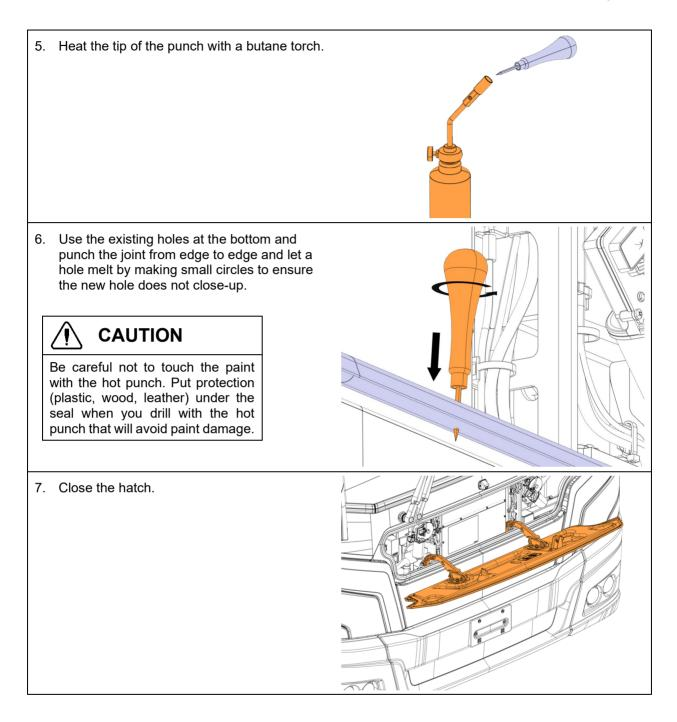
PROCEDURE



Park vehicle safely, apply parking brake, stop the engine. Prior to working on the vehicle, set the ignition switch to the OFF position and trip the main circuit breakers equipped with a trip button. On the Commuter type vehicles, set the battery master switch (master cut-out) to the OFF position.

Lockout & Tag out (LOTO) must be performed during set-up, maintenance or repair activities. Refer to your local procedure for detailed information regarding the control of hazardous energy.





WARRANTY

This modification is covered by Prevost's normal warranty. We will reimburse you ½ hour(s) (0.5X) of labor upon receipt of a warranty claim. Please submit claim via our Online Warranty System, available at <u>www.prevostcar.com</u> (under Service \ Warranty section). Use Claim Type: "Bulletin/Recall" and select "Warranty Bulletin WB23-39 ".

OTHER

VBC Bulletin	N/A
Fail Code	18.10
Defect Code	09
Syst. Cond	В
Causal Part	2810547

Access all our Service Bulletins on http://techpub.prevostcar.com/en/ or scan the QR-Code with your smart phone.

Are you a Vehicle owner? E-mail us at

technicalpublications_prev@volvo.com and type "ADD" in the subject to receive warranty bulletins applicable to your vehicle(s) by e-mail.

