

## PREVOST

# WARRANTY BULLETIN

**WB24-06** 

DATE: February 2024 SECTION: 23 ACCESSORIES

EXPIRATION: February 2026

SUBJECT: ADD PROTECTION TO THE TOILET FAN

WIRING

First Release 02-08-2024

## **APPLICATION**

#### NOTICE TO SERVICE CENTERS

Verify vehicle eligibility by checking warranty bulletin status with **SAP** or via **ONLINE WARRANTY SYSTEM** available on Service / Warranty tab of Prevost website.

| Model                             | VINI                                 | VOST CAR INC.                            |
|-----------------------------------|--------------------------------------|--|
| H3-45 coaches<br>Model Year: 2024 | From 2PCH33493RC72 <u>1455</u> up to | 2PCH33493 <u>R</u> C72 <u>1553</u> incl. |

This bulletin does not necessarily apply to all the above-mentioned vehicles, some vehicles may have been modified before delivery. The owners of the vehicles affected by this bulletin will be advised by a letter indicating the Vehicle Identification Number (VIN) of each vehicle concerned.

#### **DESCRIPTION**

On the vehicles affected by this bulletin, the toilet fan wiring may not be protected.

#### **MATERIAL**

Order kit WB24-06 which contains the following parts:

| Part No | Description                                  | Qty |
|---------|--|-----|
| 562387  | CONVOLUTED .250ID BLACK SLITTED 150C (300mm) | 1   |
| 504016  | CABLE TIE, NYLON BLACK                       | 1   |

Writer: JPHD <QF7720952 Rev 9>

Other parts that may be required:


| F            | Part No. | Description                          | Qty |
|--------------|----------|--------------------------------------|-----|
| 564099 CLOTH |          | CLOTH TAPE, PROTECTOR, 150°C - BLACK | AR  |

| NOTE   |  |
|--|--|
| Material can be obtained through regular channels. |  |

Writer: JPHD <QF7720952\_Rev 9>

#### **SAFETY PRECAUTIONS**

- Eye protection should always be worn when working in a shop.
- Rules for Personal Protection Equipment should always be respected. Wear your PPE including but not limited to the following:







#### **PROCEDURE**



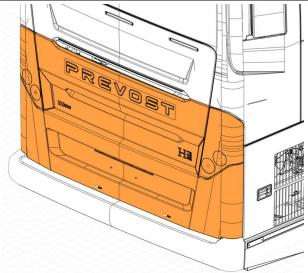
## **DANGER**

Park vehicle safely, apply parking brake, stop the engine. Prior to working on the vehicle, set the ignition switch to the OFF position and trip the main circuit breakers equipped with a trip button. On the Commuter type vehicles, set the battery master switch (master cut-out) to the OFF position.

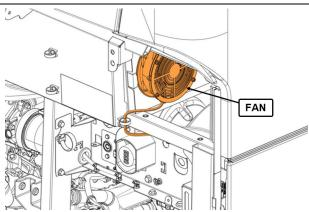
Lockout & Tag out (LOTO) must be performed during set-up, maintenance or repair activities. Refer to your local procedure for detailed information regarding the control of hazardous energy.

Writer: JPHD <QF7720952 Rev 9>


1. Open rear engine door.



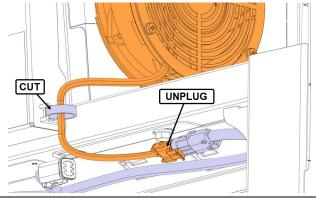
2. Locate the toilet fan at the top right of the engine compartment.



- 3. Verify if the toilet fan wiring has protection.
  - If no, go to the next step.
  - If yes, the bulletin is finished and close the engine door compartment.



4. Unplug the toilet fan and cut the tie wrap.



Writer: JPHD <QF7720952\_Rev 9>

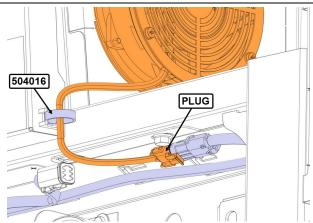
5. Wrap wires together up to 10mm before the connector with cloth tape 564099.



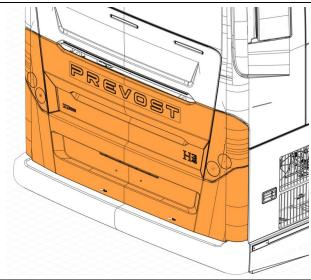
- 6. Cut a length of 275mm of convoluted conduit 562387.
- 7. Wrap with the convoluted conduit 562387.
- 8. Wrap both ends and center of the convoluted conduit with cloth tape 564099.



9. Plug the toilet fan and secure cables with the tie wrap 504016 (1x).



10. Close rear engine door.



Writer: JPHD <QF7720952\_Rev 9>

#### PARTS / WASTE DISPOSAL

DO NOT RETURN THE REPLACED PARTS. Discard waste according to applicable environmental regulations (Municipal/State[Prov.]/ Federal)

#### **WARRANTY**

This modification is covered by Prevost's normal warranty. We will reimburse you the parts and ¼ hour(s) (0.25) of labor upon receipt of a warranty claim. Please submit claim via our Online Warranty System, available at <a href="www.prevostcar.com">www.prevostcar.com</a> (under Service \ Warranty section). Use Claim Type: "Bulletin/Recall" and select "Warranty Bulletin WB24-06".

#### **OTHER**

| VBC Bulletin | N/A    |  |
|--------------|--------|--|
| Fail Code    | 23.09  |  |
| Defect Code  | 09     |  |
| Syst. Cond   | В      |  |
| Causal Part  | 950707 |  |

Access all our Service Bulletins on http://techpub.prevostcar.com/en/ or scan the QR-Code with your smart phone.



Are you a Vehicle owner? E-mail us at technicalpublications\_prev@volvo.com and type "ADD" in the subject to receive warranty bulletins applicable to your vehicle(s) by e-mail.

Writer: JPHD <QF7720952 Rev 9>