

First Release

17-04-2025

APPLICATION

NOTICE TO SERVICE CENTERS Verify vehicle eligibility by checking warranty bulletin status with SAP or via ONLINE WARRANTY SYSTEM available on Service / Warranty tab of Prevost website.			
Model	VIN		
H3-45 coaches Model Year: 2024	From 2	PCH33492 <u>P</u> C72 <u>1282</u> up to 2PCH33493 <u>R</u> C72 <u>1553</u> incl.	
H3-45 VIP motorhomes Model Year: 2023	From 2F	PCVS3499 <u>P</u> C72 <u>1348</u> up to 2PCVS3495 <u>P</u> C72 <u>1492</u> incl.	
This bulletin does not necessarily apply to all the above-mentioned vehicles, some vehicles may have been modified before delivery. The owners of the vehicles affected by this bulletin will be advised by a letter indicating the Vehicle Identification Number (VIN) of each vehicle concerned.			

DESCRIPTION

On the vehicles affected by this bulletin, the secondary engine label has typing errors and needs to be replaced.

MATERIAL

Order kit WB24-36 which contains the following part. Note that this kit is VIN specific.

Description		Qty
"IMPORTANT ENGINE INFORMATION" LABEL	$\begin{array}{c} \begin{array}{c} \begin{array}{c} \begin{array}{c} \begin{array}{c} \begin{array}{c} \begin{array}{c} \begin{array}{c} $	1

SAFETY PRECAUTIONS

- Eye protection should always be worn when working in a shop.
- Rules for Personal Protection Equipment should always be respected. Wear your PPE including but not limited to the following:

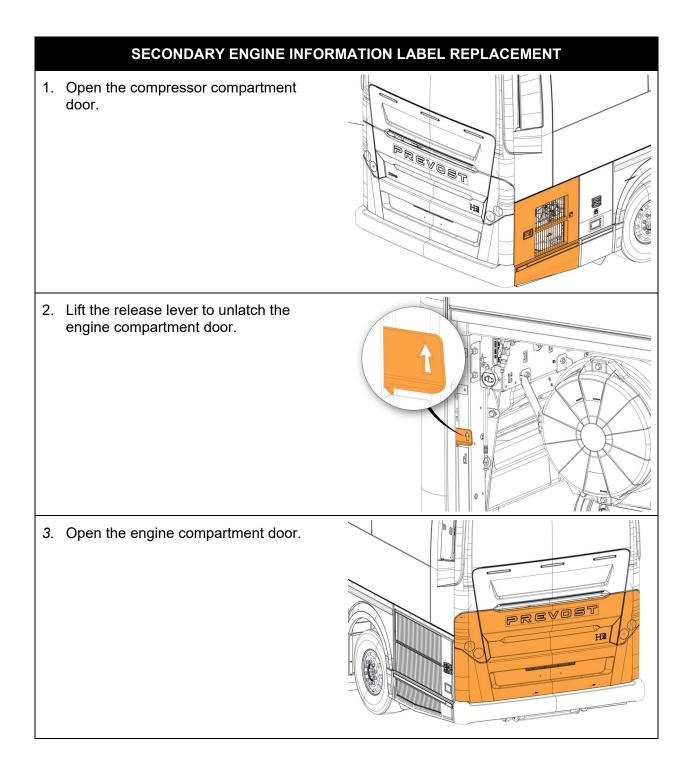


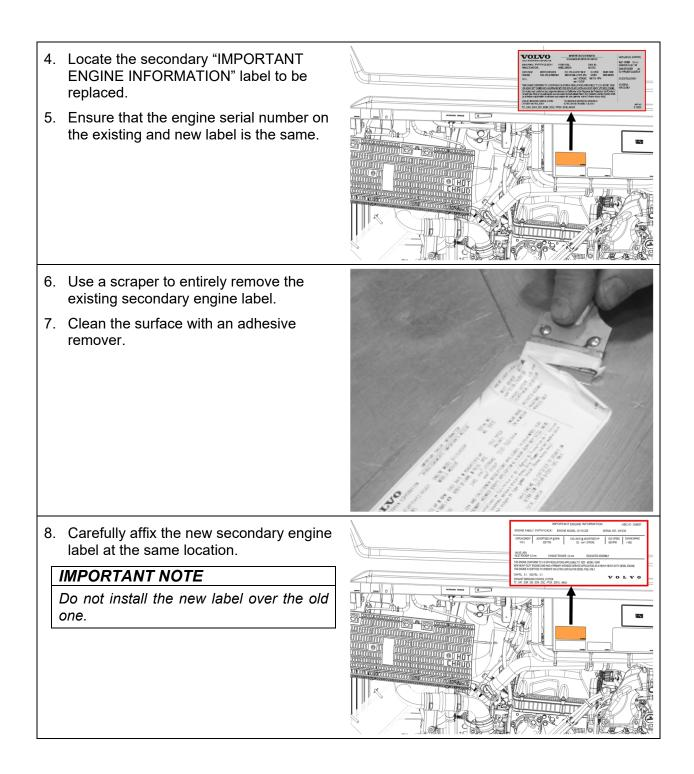
PROCEDURE

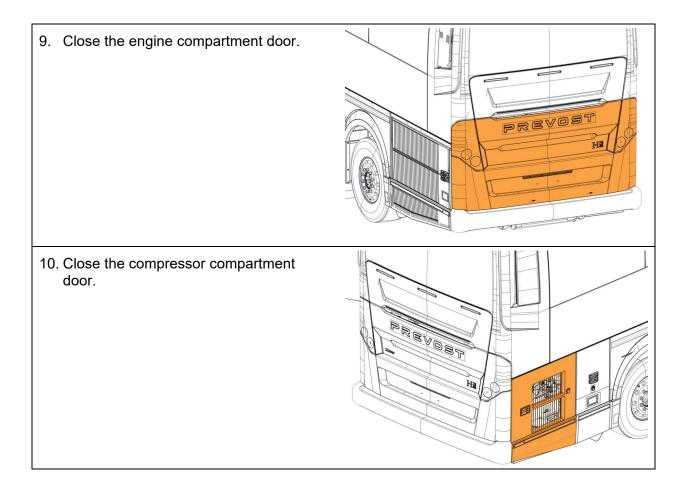


Park vehicle safely, apply parking brake, stop the engine. Prior to working on the vehicle, set the ignition switch to the OFF position and trip the main circuit breakers equipped with a trip button. On the Commuter type vehicles, set the battery master switch (master cut-out) to the OFF position.

Lockout & Tag out (LOTO) must be performed during set-up, maintenance or repair activities. Refer to your local procedure for detailed information regarding the control of hazardous energy.







PARTS / WASTE DISPOSAL

DO NOT RETURN THE REPLACED PARTS. Discard waste according to applicable environmental regulations (Municipal/State[Prov.]/ Federal)

WARRANTY

This modification is covered by Prevost's normal warranty. We will reimburse you the parts and 1/2 hour (0.5) of labor upon receipt of a warranty claim. Please submit a claim via our Online Warranty System, available at <u>www.prevostcar.com</u> (under Service \ Warranty section).

• Use Claim Type: "Bulletin/Recall" and select "Warranty Bulletin WB24-36".

OTHER

VBC Bulletin	N/A	
Fail Code	1.00	
Defect Code	09	
Syst. Cond	В	
Causal Part	012824P	

Access all our Service Bulletins on http://techpub.prevostcar.com/en/ or scan the QR-Code with your smart phone.

Are you a Vehicle owner? E-mail us at lications prev@volvo.com and type "ADD" in the

technicalpublications_prev@volvo.com and type "ADD" in the subject to receive warranty bulletins applicable to your vehicle(s) by e-mail.

