PREVOST

Instruction Sheet

IS-02050A

INSTALLATION OF DOUBLE BLOWER FAN UNIT BRUSHLESS DRIVE MOTOR IN EVAPORATION COMPARTMENT

REVISION: A THIS INSTRUCTION SHEET SUPERSEDES THE PREVIOUS VERSION.

Drive motor #563008 replaced by #563586; #066714 replaced by #560083 & #563548

NOTE

This instruction sheet is applicable for XL series seated coaches and motorhomes which existing evaporator drive motor is connected with <u>only two</u> wires (0 &130).

MATERIAL

Kit #066754 includes the following parts:

Part No.	Description	Qty
563586	Drive motor, 2-speed brushless	1
560083	Terminal, ring 3/8-16/14	1
563548	Sleeve, heat shrinking 1/4-16/14	1
IS-02050A	Instruction Sheet	1
FI-02050SA	Feuille d'instructions	1

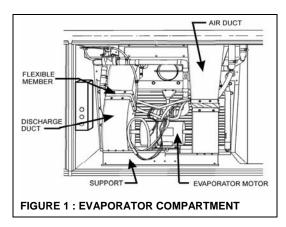
PROCEDURE

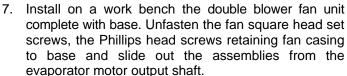
riangle warning riangle

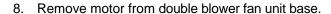
Park vehicle safely, apply parking brake, stop engine and set battery master switch(es) to the OFF position prior to working on the vehicle.

- 1. Open evaporator compartment door.
- 2. Disconnect cables 0 & 130 from motor terminals.
- 3. On both air duct, unfasten all screws (figure 1) fixing the fan blower units to the discharge air ducts
- 4. Disconnect the temperature sensor (if applicable) on the discharge duct.
- 5. From under vehicle, unfasten eight (8) bolts retaining double blower fan unit base to vehicle.
- 6. Remove double blower fan unit complete with base from evaporator compartment (figure 2).

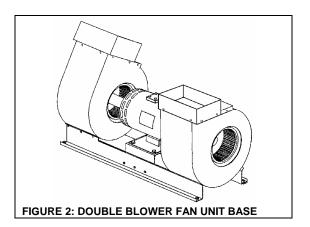
Warning: Never support evaporator motor assembly by its output shafts while moving it. Always use double blower fan unit base.

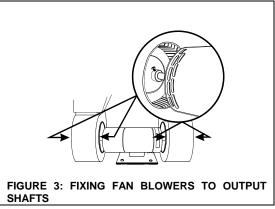






- 9. Install new drive motor (#563586) onto the double blower fan unit and reinstall assembly into the evaporator compartment.
- 10. Connect cable 130 to (+) terminal and cable 0 to (-) terminal.





11. On the drive motor speed control wire (white), discard the connector, place the heat shrinking sleeve and crimp ring terminal #560083. Connect the ring terminal to drive motor (+) terminal (see figure 4).

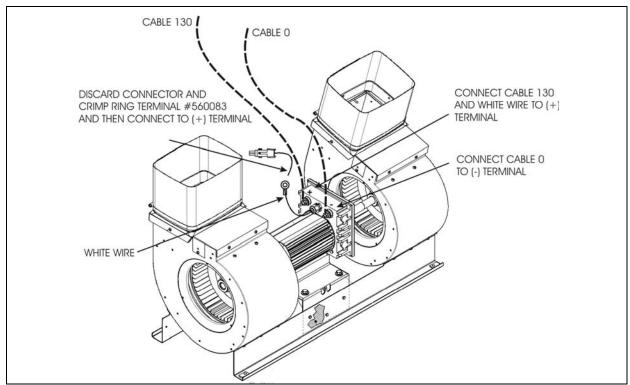


FIGURE 4: CONNECTIONS