



ENREGISTRÉ-REGISTERED ISO 9001 & ISO 14001



Wb04-18



DATE: DECEMBER 2004	SECTION : 16 - Suspension	n
EXPIRATION: DECEMBER 2	006	
SUBJECT : INSPECTION OF	RADIUS ROD NUTS LOCK	NG
TAB PLATES		

APPLICATION

Model	VIN		VIN BROWNSKI AND		
2P	CY33498 5 102 8497	, 2PCW33490 5 10)2 8498 , 2PCY3	33491 5 102 849	9,
XLII Vehicles 2P	CW33495 5 102 850	0 , 2PCW33497 5 1	02 8501 , 2PCV	V33499 5 102 85	02 ,
	CW33490 5 102 850	3 , 2PCW33492 5 1	02 8504 , 2PCY	′33493 5 102 850)5 ,
Model Year : 2005 2P	CY33499 5 102 8508	3 , 2PCW33497 5 10	02 8515 , 2PCW	/33499 5 102 851	6 ,
		2PCY3349X 5	102 8517		
is bulletin does not necessation and the second sec	rily apply to all the	2PCY3349X5 above-mentioned	102 8517 vehicles, som	e vehic	les may

DESCRIPTION

It is possible that some of the above-mentioned vehicles were delivered with the radius rods locking tab plates unfolded. It is necessary to check all the locking tab plates identified in this bulletin and to fold the locking tabs up the bolt heads if necessary.

letter indicating the Vehicle Identification Number (VIN) of each vehicle concerned.

PROCEDURE

\triangle warning \triangle

Park vehicle safely over a repair pit, apply parking brake, stop engine and set battery master switch(es) to the OFF position prior to working on the vehicle.

Prior to working under an air-suspended vehicle, it is strongly recommended to securely support the body at the recommended jacking points

1. Identify drive axle subframe and rear suspension locking tab plates. Check if all the tabs are folded up against the nuts, fold up if required.

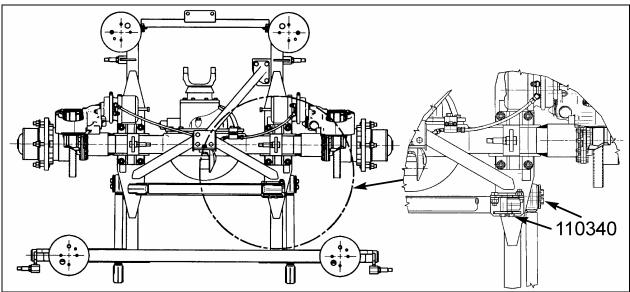


FIGURE 1 : FRONT SUSPENSION LOCKING TAB PLATES

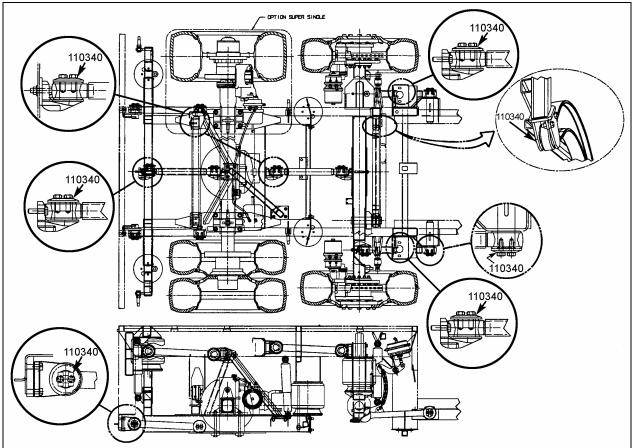


FIGURE 2 : REAR SUSPENSION LOCKING TAB PLATES

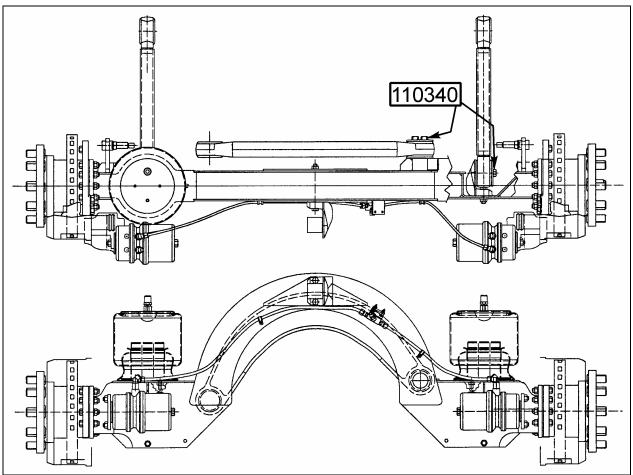


FIGURE 3 : TAG AXLE LOCKING TAB PLATES

WARRANTY

This modification is covered by Prevost Car's normal warranty. We will reimburse you half an hour (0.5) of labor upon receipt of a completed A.F.A. form on which you must specify as per "Warranty Bulletin 04-18".