

DATE : APRIL 2000	SECTION :	22 - HVAC		
EXPIRATION: APRIL 2001				
SUBJECT : INSTALLATION OF FILTER DRYER ASSEMBLY WITH SOLENOID VALVE ON CENTRAL A/C SYSTEM				

APPLICATION

Model	VIN	
XL-40 & XL-45 Coaches Model Year : 1994 – 2000	From 2P9L33	402 <u>R</u> 100 <u>1934</u> up to 2PCL33493 <u>Y</u> 102 <u>7045</u> incl.
XL-40, XL-45 & Entertainer Bus Shells Model Year : 1994 - 2000	From 2P9M33	49X <u>R</u> 100 <u>1960</u> up to 2PCE33495 <u>Y</u> 102 <u>7007</u> incl.

DESCRIPTION

On the above mentioned vehicles, it is necessary to replace the filter dryer assembly on the A/C system liquid line by a filter dryer assembly with a solenoid valve in order to prevent a back flow of refrigerant inside the compressor.

Note : If your vehicle is already equipped with a solenoid value on the liquid line, do not consider this bulletin.

Note : If applicable¹, carry out this bulletin <u>before</u> warranty bulletin Wb00-02 "Valve plate and reed valve replacement on central A/C system compressor".

¹ XL-40, XL-45 coaches from 2P9L33402<u>R1001934</u> up to 2PCL33490<u>X</u>102<u>6773</u> incl. and XL-40, XL-45, Entertainer bus shells from 2P9M3349X<u>R1001960</u> up to 2PCM33493<u>X</u>102<u>6772</u> incl.

MATERIAL

Identify your vehicle's :

Group	Model VIN		
Group	WOder	VIIN	
	Coaches		
	XL-40	From 2P9L33402R1001934 up to 2PCL33407V1026235 incl.	
	-		
^	XL-45	From 2P9L33496S1001570 up to 2PCL33498V1026274 incl.	
A			
	Due Ohelle		
	Bus Shells		
	XL-40	From 2P9M3340XR1001961 up to 2PCM33404V1026245 incl.	
	XL-45	From 2P9M3349XR1001960 up to 2PCM33498X1027044 incl.	
	Entertainer	From 2P9E3349XR1001963 up to 2PCE33498V1026252 incl.	
	Coaches		
	XL-40	From 2PCL33401V1026277 up to 2PCL33404Y1027024 incl.	
_	XL-45	From 2PCL33492V102 <u>6285</u> up to 2PCL33493 <u>Y</u> 102 <u>7045</u> incl.	
B		11011121020402v1020200 up to 21020040011027040 incl.	
	Bus Shells		
	XL-40	From 2PCM33402V102 <u>6275</u> up to 2PCM33406X102 <u>6993</u> incl.	
	Entertainer	From 2PCE33499V102 <u>6258</u> up to 2PCE33495 <u>Y</u> 1027007 incl.	
		11011210200499v1020200 up to 21020049011027007 litel.	

For group A vehicles, order the following parts :

Part No.	Description	Qty
453595	Filter dryer and assembly	1
064932	Liquid line solenoid valve cabling	1
504069	Rubber grommet	1

For group B vehicles, order the following parts :

Part No.	Description	Qty
453596	Filter dryer and assembly	1
064932	Liquid line solenoid valve cabling	1
950262	Filter dryer	1
504069	Rubber grommet	1

Note : Material can be obtained through regular channels.

PROCEDURE

Warning: Park vehicle safely, apply parking brake, stop engine and set battery master switch(es) to the OFF position prior to working on the vehicle.

- 1. Remove the refrigerant from the entire system. Refer to your vehicle Maintenance Manual, section 22.
- 2. Open the condenser compartment door (figure 1).
- 3. Disconnect the refrigerant hoses from the actual filter dryer assembly (figure 2 & 3).

4. Install the new filter dryer assembly (Prévost #453595 or #453596). Adapt the existing brackets if necessary.

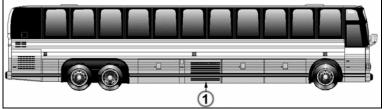


FIGURE 1 : (1) CONDENSER COMPARTMENT

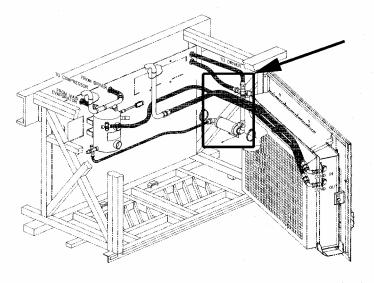


FIGURE 2 : ACTUAL FILTER DRYER TO REPLACE WITH PRÉVOST #453595

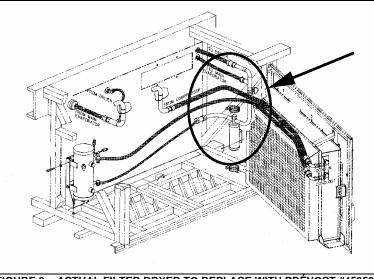
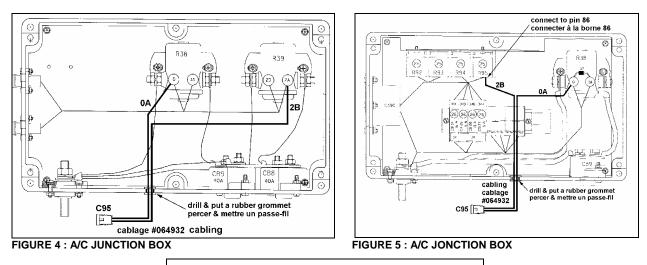
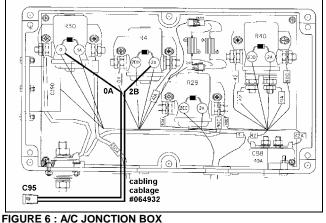


FIGURE 3 : ACTUAL FILTER DRYER TO REPLACE WITH PRÉVOST #453596

- 5. Refer to figure 4, 5, 6 to identify the A/C junction box on your vehicle and connect the electric cabling (Prévost #064932) to the A/C junction box as shown.
- 6. Plug connector C95 on the solenoid valve.





- 7. For group B vehicles (assembly Prévost #453596), install the new filter dryer (Prévost #950262) on the filter dryer assembly.
- 8. Before refilling the A/C system, carry out warranty bulletin Wb00-02 if applicable. Refer to our vehicle Maintenance Manual, section 22.

WARRANTY

This modification is covered by Prévost Car's normal warranty. We will reimburse you the parts and 1 1/2 hour (1.5) of labor upon receipt of the replaced parts and a completed A.F.A. form on which you must specify as per "Warranty Bulletin 00-03".

Parts / Waste disposal:

- Return replaced parts to Prévost Car with A.F.A. for full reimbursement.